Welcome to Year One





Our aims:

- To share what learning in Year 1 is like
- To share ideas of how you can support your child as they move from Reception into Year 1



The Year One Team:



Ms Ellis - Sapphires class

Miss Braithwaite— Emeralds class

Miss Moore- Diamonds class

Mr Johnson– Rubies class

Transition into Year 1



- Free flow style similar to Reception
- Continue to build independence
- Short whole class carpet sessions
- Small group focus activity



After October half term:

- Introduce more elements of KS1 Structure: Still hands on learning
- More whole class activities (but still practical and still fun)


Familiar Activities during Transition

 Learning Environment – book corner, role play area, construction, painting, maths, phonics...

 We continue to learn through play and by having fun!







Tapestry

- We are continuing your child's learning journey of Tapestry into Year 1 this year.
- Tapestry is a useful tool for capturing your child's learning in the Year 1.
- Tapestry in KS1 will be used to record photos, observations and videos of their learning.
- As well as viewing our contributions, you will also be able to add comments, photos and videos to support home/school learning.



Topics

- Cross curricular learning
- Fun and engaging topics for all children



- Autumn 1: Claws, Paws, Whiskers and wings!
- Autumn 2: Toys
- Spring 1: Space
- Spring 2: Pirates and Explorers
- Summer 1: Bears. Bears everywhere
- Summer 2: Green fingers





Areas of the National Curriculum

Core subjects:

- Maths
- English

Foundation subjects:

Science, PSHE, Art, Music, DT, RE, PE, History,

Geography, Computing




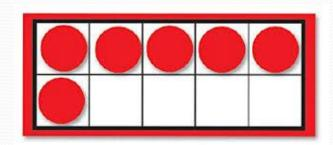
Maths

- Number and place value
- Addition and subtraction
- Practical multiplication and division
- Fractions halving and quarters
- Time o'clock and half past
- Measurement
- Shapes 2D and 3D

Always practical and fun!







English





Reading – word reading and comprehension



- Writing writing sentences and short narrative/texts, develop skills to write, cursive handwriting
- Aa Bb Cc Dd Ee Ff Gg Hh Ii Jj Kk Ll Mm Nn Oo Pp Qq Rr Ss Tt Uu Vr Ww Xx Yy Zz

- Phonics Little Wandle Scheme
- SPAG Spelling, Punctuation
 and Grammar. Rainbow colours to help!



Phonics


Helps reading and writing

- Little Wandle is a carefully structured phonic scheme
- It teaches children to segment and blend the sounds in words.
- It reviews learnt sounds daily and introduces new graphemes/sounds.
- Alternative graphemes and alternative pronunciations taught midway through the year

example: (ee) sheep, bead, happy (i) fin tiger

- High frequency words (tricky words) are taught sytematically
- Year 1 Phonics Screening Check June





https://www.littlewandlelettersandsounds.org.uk/resources/for-parents/

What's new?



- Building independence Putting on coats and putting on shoes
 - Looking after their own labelled property
- After October half term
- Maths homework
- Spelling homework







PE Kit

We would like the children to come to school wearing their PE kit on the day they are timetabled to have a PE lesson. They will be allowed to wear their kit throughout the day. As PE lessons will sometimes take place outside children can wear a tracksuit.

- Plain grey or navy tracksuit.
- Plain white T Shirt or polo shirt
- Shorts
- Plimsolls or black trainers (please check regularly that shoes are the correct size)

All clothing needs to be labelled.

Please help your child to remember:

 Labelled Book bag – Bring in every day! It helps if a keyring is attached so it is easy for your child to recognise.



 Reading books will be changed once a week so please remember to bring them into school.



- Water bottled labelled
- Fruit is provided by the school.



Please label clothing





Keeping up to date

- School letters
- Website updates
- Letters by email
- Tapestry





What can I do at home?



- Reading as much as possible
- Maths games and rhymes
- Games: dice games, I-spy, pretend play, shopping
- Writing at home: shopping lists, diaries, emails to family members, letter stories
- Asking your child what they have in their book bag. Is there anything they need for tomorrow?
- Quality time with friends and families.
- Practise logging on using your username and password (this will be sent home in the first couple of weeks)



Useful websites

- www.phonicsplay.co.uk
- Busythings (use Igfl)
- KS1 Bitesize games:
- http://www.bbc.co.uk/bitesize/ks1/
- J2E



Blend to read the words on the coins. Are they real or fake? Great for: Practising blending



Thank you for coming!

We hope that you found this information useful.

Questions - ?

Thank you