Year 1 Home Learning Week 3

Phonics

Lesson 1 - Fast Phonics Flashcard recap!

Either click the video to practise your sounds with Mrs Ridley or follow the link to Phonics Play and select the flashcard speed trial activity (under resources).





Lesson 1

Look at these pictures. What sound do they all have?



They all have the ee phoneme





tree



sheep




feet



bee

sleep

Can you remember another way to write the ee sound?




Let's practise saying our new phoneme.



Can you say it 5 times?

Can you whisper it 3 times?

Can you shout it once?!




ea and ee make the same sound



team





beads

Use sound-talking to read these ea words



peach

dream









Use sound-talking to read these ea alien words











Word sort - write the words in the correct column Can you think of any more words?





Lesson 2 - Fast Phonics Flashcard recap!

Either click the video to practise your sounds with Mrs Ridley or follow the link to Phonics Play and select the flashcard speed trial activity (under resources).





Lesson 2

Look at these pictures. What sound do they all have?







W





They all have the w phoneme





web

win











wig

Today we are learning another way to write the w sound.






Let's practise saying our new phoneme.

wh

Can you say it 5 times?

Can you whisper it 3 times?

Can you shout it once?!



wh and w make the same sound. Let's practise sound-talking these words.








wheel

whiskers

whisper

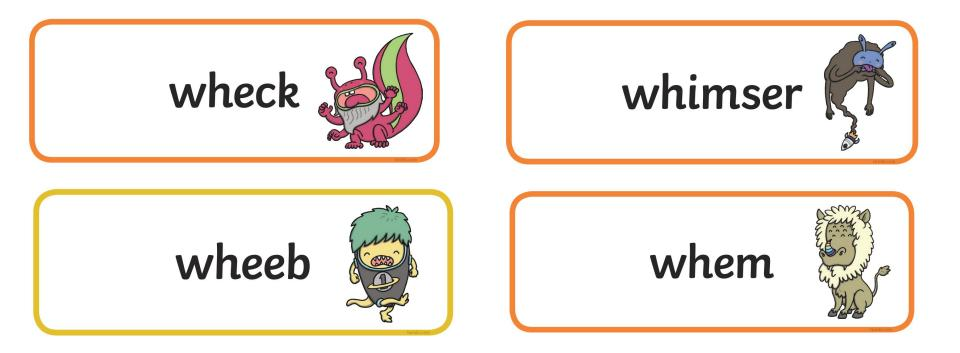
Lots of question words also start with wh. Use sound talking to read the blue words.



There are more question words that start with **wh** but are trickier to read because we can't sound them out. Do you recognise any of these golden words?

> who where what why

Use sound-talking to read these wh alien words



Practise writing the words for these pictures on a piece of paper. Can you add sound buttons?









Optional activity

Complete the real and nonsense words colouring sheet in your google classroom.

Phase 5 Real and Nonsense Words for wh

There are many different words spelt with 'wh'.

Can you spot which words are real and which are nonsense below?

Fill in your key with a different colour for real words and nonsense words then colour in the correct boxes below.

Key	Real Words Nonsense Words			ds	IA A A
	whip	whisper	wheck	wheeb	
	whismer	wheel	which	whelb	
	whem	whonf	when	where	
	whink	why	whiskers	whib	
,	whistle	wheef	whilm	whine	

Lesson 3 - Fast Phonics Flashcard recap!

Either click the video to practise your sounds with Mrs Ridley or follow the link to Phonics Play and select the flashcard speed trial activity (under resources).





Lesson 3

Look at these pictures. What sound do they all have?











er ur

They all have the er or ur phoneme







kerb



flower

surf




fur

burger

Do you remember another way we can write this sound?








Let's practise saying our new phoneme.

ir

Can you say it 5 times?

Can you whisper it 3 times?

Can you shout it once?!



ir er and ur make the same sound. Let's practise sound-talking these words.





bird







shirt



thirteen

Use sound-talking to read these ir alien words



Kim's game - Look carefully at these ir word pictures.











On the next slide one picture is missing. Write down which is missing and then click the box to check!

Kim's game - What is missing? Write the word then click the cloud to check!







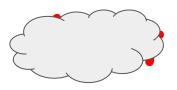




Kim's game - What is missing? Write the word then click the cloud to check!











Kim's game - What is missing? Write the word then click the cloud to check!












Lesson 4 - Handwriting

Watch the videos, practise with your magic pencil in the air and then have a go at the handwriting sheet in your google classroom. <u>Week 3 HW.docx</u>



Next let's practise some words with these phonemes.







Finally have a go at writing this sentence using your most careful joined-up writing.



Lesson 5 - Fast Phonics Flashcard recap!

Either click the video to practise your sounds with Mrs Ridley or follow the link to Phonics Play and select the flashcard speed trial activity (under resources).

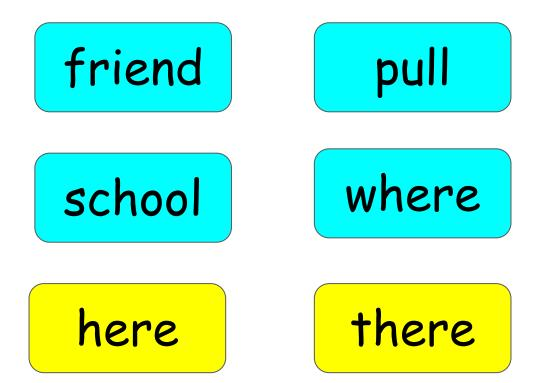




Lesson 5 - Golden Words

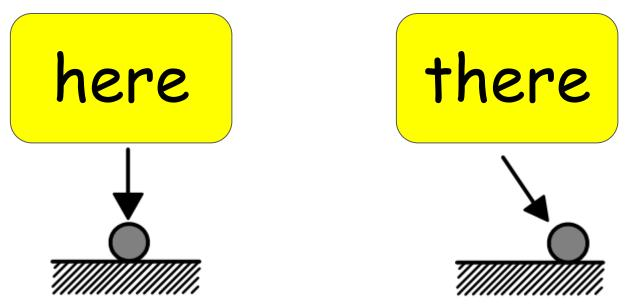
Our words from the last 2 weeks are shown in blue.

This week's new words are shown in yellow.



What makes them tricky words?

We can't sound them out!




Let's practise writing them.

First watch the handwriting video and then have a go at writing them on a piece of paper at home.




Learning to spell our new words. Use the look, say, cover, write, check method to help you remember the spelling.



1 minute Quickwrite!

How many times can you write our new golden words in one minute?





Using the golden words





Can you use the golden words to fill in the gaps?

Put the football down over ____

Please come _____ said Mum.